# Academic Affairs Division Budget Allocations

**Fiscal Year** 

2023-24



TABL	E OF	CON	TEN <sup>-</sup>	٢S

Foreword	1
2023-24 All-Fund Budget Summary	2
Section 1: CSU Operating Fund	3
Highlights of the 2023-24 Budget	4
SJSU Enrollment Plan	5
Tenure Track Faculty Recruitment	6
Organizational Changes	6
CSU Operating Fund Budget Summaries	7
Section 2: Professional & Continuing Education Fund	9
2023-24 Projected PaCE Revenues and their Distributions	10
SJSU Online	11
PaCE Budget Summary	13
Section 3: Student Success, Excellence and Technology Fee	14
Student Success, Excellence and Technology Fee (SSETF)	15
SSETF Budget Summaries	16
Section 4: Faculty Start-Up	19
Section 5: Work Study	21
Section 6: Division Commitments	23
Section 7: Appendix	26

**Contributing Photographers** David Schmitz, Jim Gensheimer, lamar Thorpe Robert Bain, Christina Colivas, SJSU Photographic Services & SJSU Marketing & Communications

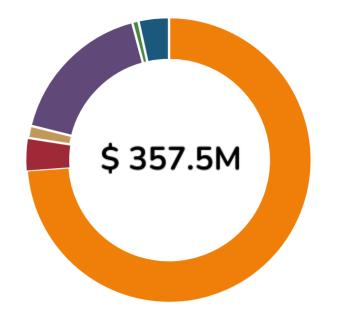
## Academic Affairs Budget

This document describes the financial resources that support the Academic Affairs Division (AAD) and their distribution across the division's units.

The CSU Operating Fund remains the primary source of support for stateside enrollment and operations. It includes General Fund appropriation and student fees collected and controlled locally by the campus (e.g., tuition fees, non-resident fees, application fees). Other sources of support include Student Success, Excellence & Technology Fees (SSETF) Funds and the Lottery Fund.

Professional & Continuing Education (PaCE) Fund captures revenues generated through self-supporting programs (Special Session as well as Summer and Winter Intersession). The distribution of these important resources is discussed in Section 3.

The division's total budget, including base funding, one-time allocations, and carryforward balances, is \$357.5M.



Fund	FY 22-23	FY 23-24	Change
CSU Operating Fund	\$ 271.7 M	\$ 264.0 M	(2.8%)
SSETF	\$ 11.0 M	\$ 13.0 M	18.2%
PaCE	\$ 56.2 M	\$ 60.6 M	7.8%
Lottery	\$ 2.2 M	\$ 2.5 M	13.6%
Faculty Start-Up	\$ 6.6 M	\$ 5.0 M	(24.2%)
Total Base and One-Time	\$ 347.7 M	\$ 345.1 M	(0.7%)
Enrollment Management	\$ 12.8 M	\$ 12.4 M	(3.1%)
Total	\$ 360.5 M	\$ 357.5 M	(0.8%)

#### 2023-24 All Funds Budget Summary

				Health & Human	Humanities &	Professional & Global		Social	University	Academic		Total Academic
Fund	Business	Education	Engineering	Sciences	the Arts	Education	Science	Sciences	Library	Support Units	Division-Wide *	Affairs
CSU Operating Fund												
Instructional Faculty	\$ 15,192,216	\$ 8,394,514	\$ 16,614,671	\$ 14,448,049	\$ 22,446,930	\$ 2,099,896	\$ 19,406,108	\$ 20,434,517	\$ 2,398,354	\$ 154,865	\$ 5,916,094	\$127,506,214
MPP & Support Staff	1,294,487	2,020,530	3,277,369	2,584,534	3,471,483	147,438	5,429,582	2,028,144	2,976,113	9,778,154	576,151	33,583,985
Student Assistant		15,000		504	2,112		2,016	1,332	100,000	131,108	19,120	271,192
OE&E	255,799	421,070	952,834	930,856	833,429	151,662	1,444,290	381,364	609,702	1,705,414	1,730,050	9,416,470
Total w/o Work Study	16,742,502	10,851,113	20,844,874	17,963,943	26,753,954	2,398,996	26,281,996	22,845,357	6,084,169	11,769,541	8,241,415	170,777,860
Work Study	30,189	51,887	47,659	44,316	63,326		42,433	60,653	131,262	101,519	141,043	714,287
Total Base Budget	16,772,691	10,903,000	20,892,533	18,008,259	26,817,280	2,398,996	26,324,429	22,906,010	6,215,431	11,871,060	8,382,458	171,492,147
One-Time Adjustments												
Enrollment Funding	154,000	210,000			210,000	196,000	182,000	112,000			(1,064,000)	-
GI 2025							18,420			394,580	49,500	462,500
Sabbatical	164,112	54,704	54,704	164,112	273,520	13,676	82,056	246,168			(1,053,052)	-
Student Assistant	88,040	42,199	428,128	60,224	129,408	5,616	366,865	81,610			(2,090)	1,200,000
University RSCA		194,883	348,738	314,548	389,082	6,838	519,688	499,174	129,922		(1,069,540)	1,333,333
Work Study	20,000	5,853	7,317		18,010		14,054	12,682	36,000	27,127	(141,043)	-
Prior-Year Roll-Forward	15,878	101,579	31,745	365,305	150,669	-	1,931,056	751,588	23,143	179,756	380,372	3,931,091
Total One-Time Adjustments	442,030	609,218	870,632	904,189	1,170,689	222,130	3,114,139	1,703,222	189,065	601,463	(2,899,853)	6,926,924
Total Base & One-Time	17,214,721	11,512,218	21,763,165	18,912,448	27,987,969	2,621,126	29,438,568	24,609,232	6,404,496	12,472,523	5,482,605	178,419,071
Projected Benefits	8,772,273	5,484,883	10,776,277	9,137,425	13,972,267	1,268,833	13,561,202	12,236,666	2,914,282	5,408,305	2,005,146	85,537,559
Total CSU Operating Fund	25,986,994	16,997,101	32,539,442	28,049,873	41,960,236	3,889,959	42,999,770	36,845,898	9,318,778	17,880,828	7,487,751	263,956,630
SSETF												
Instructionally Related Activit	ties				707,585			74,986	686,516	27,650	176	1,496,912
Student Success	106,300		130,873		732,720		70,200		464,236	4,197,337	568,289	6,269,955
Course Support	568,191	43,889	419,796	225,374	629,801	50,000	519,827	133,827		71,904	936,210	3,598,818
Total Base & One-Time	674,491	43,889	550,669	225,374	1,362,521	50,000	590,027	133,827	464,236	4,269,241	1,504,499	9,868,774
Projected Benefits	60,448		165,294		279,441		36,504		364,165	1,923,248	294,737	3,123,837
Total SSETF	734,939	43,889	715,963	225,374	1,641,962	50,000	626,531	133,827	828,401	6,192,489	1,799,236	12,992,611
PaCE												
Summer Intersession	524,478	48,268	308,772	362,357	832,133		543,697	1,517,232		1,738,465	1,901,941	7,777,343
Winter Intersession	141,880	1,940		43,059	206,798		50,835	495,841		369,270	342,374	1,651,997
Special Session	1,694,060	44,566	1,991,648	2,990,400	256,228	12,492,331	1,165,678	226,008		6,142,124	371,309	27,374,352
Other Revenues										220,000		220,000
Early Start										152,800		152,800
SJSU Online	315,264	450,205		168,975	203,028	635,373		602,736		2,457,770	2,576,842	7,410,193
Division One-Time	93,568	92,220	85,486				248,213			387,227	(906,714)	-
Reserves (Roll-Forward)	184,385	(45,043)	429,837	1,257,384	24,871	2,616,129	390,581	546,758	97,394	3,574,813	6,966,861	16,043,970
Central Service									1,080,914	2,867,147	(3,948,061)	-
Total PaCE	2,953,635	592,156	2,815,743	4,822,175	1,523,058	15,743,833	2,399,004	3,388,575	1,178,308	17,909,616	7,304,552	60,630,655
Other Funds												
		75,000							2,215,243	5,414	250,000	2,545,657
Lottery Funds												
Lottery Funds Start-Up	85,537	247,877	1,246,796	703,646	256,811	67,912	1,952,550	555,294	52,279	13,998	(223,587)	4,959,113

\* Earmarked for faculty assigned time, University RSCA, and division-wide programs and initiatives. Refer to Section 6 for the division-wide budget plan.

Enrollment Management will transition to Academic Affairs on November 1, 2023, therefore it has been excluded in this table.



## **CSU** Operating Fund

## **CSU Operating Fund**

## 2023-24 Highlights

The Budget Act of 2023 includes a \$330.5 million increase in base General Fund appropriation for the California State University (CSU) to support operating costs such as basic needs, Graduation Initiative 2025, employee retirement and health care premiums, and other program adjustments. It also includes funding to support one percent growth in resident student enrollment, which translates to 239 Target FTES for SJSU. However, the decline in non-resident student enrollment negates the enrollment growth funding received through the Compact. As a result, the net impact on the Academic Affairs budget is almost neutral (+39 FTES).

The campus continues to experience budget challenges that have accumulated over time. Projected increases in revenue from enrollment growth and additional state funding did not materialize at the level anticipated in the Strategic Plan. The institution's structural budget deficit at the beginning of the year sat at ~\$35M. Following the recommendation of the Budget Advisory Committee (BAC), the President approved a phased approach to reduce the base budget shortfall. For 2023-24, each division is committed to reducing open positions and operating expenses to close \$20.3M of the gap. The share for Academic Affairs is \$7M, or 34% of the total campus-wide reduction.

As a part of the BAC's recommendation, Academic Affairs will address this deficit in the following ways:

- Restore Student to Faculty Ratios (SFR) to pre-pandemic levels;
- Enforce guidelines for low-enrollment courses;
- Examine assigned time provided to faculty for non-teaching assignments;
- Maximize the use of academic space.

### **Base Budget Reduction**

As addressed in the section above, the campus has implemented strategies to eliminate part of the structural deficit. One of which is to reduce open positions and operating expenses. For Academic Affairs, the \$7M reduction was distributed across all AAD units (e.g., academic colleges and other offices and departments) and managed through central re-allocation strategies as follows:

	Amount	% of Total
10% OE&E Base Budget Reduction	\$ (940,000)	13.5%
Centralized Cost Savings and Re-Allocation Strategies	\$ (2,459,140)	35.3%
Pro-rata Distribution Across Units	\$ (3,560,860)	51.2%
Total	\$ (6,960,000)	100.0%

### SJSU Enrollment Plan

The Division's budgeted enrollment plan includes 26,330 FTES, a slight increase from last year. The FTES assignment this year is based on trends and internal projections that include an assessment of the real-time fall enrollments coupled with historical course-taking patterns.

	Target	Surplus	
College	FTES	FTES	Total
Business	3,289	55	3344
Education	1,392	75	1,467
Engineering	3,418		3,418
Health & Human Sciences	2,817		2,817
Humanities & the Arts	4,864	75	4,939
Professional & Global Education	423	70	493
Science	4,397	65	4,462
Social Sciences	5,245	40	5,285
University Studies	60	45	105
Totals	25,905	425	26,330

### 2023-24 College Target and Surplus FTES Distribution

College budgets are adjusted annually for changes in FTES. The Funding Model provides colleges with incremental funding to support changes in enrollment levels. Under that model, the Division commits base funding for changes in Target FTES enrollment and one-time funding for Surplus enrollment. Target FTES are funded at a college-specific Marginal Cost of Instruction (MCI) rate each; Surplus FTES are funded at \$2,800 each.

Unit	2022-23 Target FTES	2023-24 Target FTES	Change	Marginal Cost of Instruction	Base djustment CI x Change)	2023-24 Surplus FTES	One-Time Support ,800 / FTES)	Total Funding djustment
Business	3,188	3,289	101	3,070	\$ 310,070	55	\$ 154,000	\$ 464,070
Education	1,312	1,352	40	3,939	\$ 157,560	75	\$ 210,000	\$ 367,560
Engineering	3,509	3,418	(91)	3,582	\$ (325,962)		\$ -	\$ (325,962)
Health & Human Sciences	2,923	2,747	(176)	4,007	\$ (705,232)		\$ -	\$ (705,232)
Humanities & the Arts	4,962	4,864	(98)	3,796	\$ (372,008)	75	\$ 210,000	\$ (162,008)
Professional & Global Education	303	423	120	3,904	\$ 468,480	70	\$ 196,000	\$ 664,480
Science	4,330	4,397	67	3,319	\$ 222,373	65	\$ 182,000	\$ 404,373
Social Sciences	5,192	5,245	53	3,046	\$ 161,438	40	\$ 112,000	\$ 273,438
Total Regular Programs	25,719	25,735	16		\$ (83,281)	380	\$ 1,064,000	\$ 980,719
EdD in Leadership	33	40	7	8,250	\$ 57,750			\$ 57,750
Doctorate of Audiology	27	27						\$ -
Doctor of Nursing Practice	27	27						\$ -
Occupational Therapy Doctorate *	*	16	16	TBD	\$ -			\$ -
University Studies	60	60				45	\$ -	\$ -
Totals	25,866	25,905	39		\$ (25,531)	425	\$ 1,064,000	\$ 1,038,469

\*The Occupational Therapy Doctorate Program is funded under a different model.

### **Tenure Track Faculty Recruitment**

To date, thirty-two hires are approved for faculty appointments that will begin in AY 2024-25. Notably, four of the lines in the College of Social Sciences are funded by AB1460 Ethnic Studies legislation. The current number of approved hires is only slightly more than half of those that were approved at this same time last year; this reduction is due in large part to the exigencies of the divisional budget. Nevertheless, the division remains committed to hiring the maximum number of faculty that can be supported by the current budget model. As in the last cycle, the lines also are tied to faculty attrition, as we continue to keep an eye on increasing tenure density.

	Number of
College	Searches
Business	4
Education	1
Engineering	7
Health & Human Sciences	TBD
Humanities & the Arts	5
Professional & Global Education	5
Science	3
Social Sciences	7
University Library	TBD
Total	32

### **Organizational Changes**

The following organizational changes took effect this fiscal year:

- Department of Music and Dance was renamed School of Music.
- Dance was moved to the Department of Film and Theatre.
- The Professional, Continuing, and Global Education service units in the College of Professional and Global Education (CPGE) moved under Academic Innovation and Institutional Effectiveness, while the academic departments - the School of Information and the Department of Applied Data Science - remained in the college.
- The Enrollment Management unit, including Financial Aid, Student Outreach and Recruitment, Undergraduate Student Admission, Registrar, Enrollment Management Technical Implementation and Communication (EMTIC), and the Testing Office, will fully transition to Academic Affairs effective November 1, 2023. This change reflects SJSU's commitment to support student success and enrollment growth and create synergy between enrollment strategies and course offerings.

The following tables show the changes in base and the one-time allocations made to each college and academic support unit.

#### Table 1-1

#### 2023-24 CSU Operating Fund Base Budget

College of Business   \$ 16,555,889   \$ 128,424   \$ (251,882) \$ 310,071 \$ 30,189 \$ 16,772,693     College of Education   10,844,503   69,948   (70,183)   (208,465)   215,310   51,887   10,903,000     College of Education   10,844,503   69,948   (70,183)   (208,465)   215,310   51,887   10,903,000     College of Engineering   21,432,651   138,000   (399,815)   (325,962)   47,659   20,892,533     College of Health & Human Sciences   18,993,258   44,256   (368,339)   (70,5232)   44,316   18,008,256     College of Professional & Global Education   3.800,834   (1,860,985)   20,688   (30,021)   468,480   2,399,996     College of Science   26,432,168   137,124   (509,669)   222,373   42,433   26,324,426     College of Social Sciences   22,337,212   134,568   18,488   540,541   (346,890)   161,438   60,653   22,906,010     Colleges Total   147,833,168   (1,860,985)   781,680   (70,183)   18,488   591,165   (2,585,068)   (25,530)   340,463   145,023,196     Acad Innovation		2022-23 Base Budget	Organizational Change	2022-23 Compensation Increases	University Adjustments	Division Adjustments	Division Commitments	Campus-Wide Base Reduction	Enrollment Funding Adjustment	Work Study Base Allocation	2023-24 Base Budget
College of Education     10,844,503     69,948     (70,183)     (208,465)     215,310     51,877     10,903,000       College of Engineering     21,432,651     138,000     (399,815)     (325,962)     47,659     20,892,533       College of Health & Human Sciences     18,993,258     44,256     (368,339)     (705,232)     44,316     18,008,258       College of Humanities & the Arts     27,436,653     108,672     50,624     (469,987)     (372,008)     63,326     26,881,286       College of Professional & Global Education     3,800,834     (1,860,985)     20,688     137,124     50,624     (469,987)     (372,008)     63,326     26,881,286       College of Science     26,432,168     137,124     134,568     18,488     540,541     (346,890)     161,438     60,653     22,90,610       College of Sciences     22,337,212     134,568     18,488     540,541     (346,890)     161,438     60,653     22,90,610       Colleges Total     147,833,168     (1,860,985)     781,680     (70,183)     18,488     591,165     (2,535,068)     (25,53			Change		Adjustments	Adjustments	comments				
College of Engineering     21,432,651     138,000     (39,815)     (325,962)     47,659     20,892,533       College of Health & Human Sciences     18,993,258     44,256     (368,339)     (705,232)     44,316     18,008,255       College of Humanities & the Arts     27,436,653     108,672     50,624     (469,987)     (372,008)     63,326     26,817,266       College of Professional & Global Education     3,800,834     (1,860,985)     20,688     (30,021)     468,480     2,398,996       College of Science     26,432,168     137,124     (509,669)     222,373     42,433     26,324,429       College of Sciences     22,337,212     134,568     18,488     540,541     (346,890)     161,438     60,653     22,906,010       Colleges Total     147,833,168     (1,860,985)     781,680     (70,183)     18,488     591,165     (2,585,068)     (25,530)     340,463     145,023,196       Acad Innovation & Institutional Effectiveness     229,141     1,860,985     54,360     166,848     (120,777)     2,190,557       Academic Senate     106,286     1					(70.183)			,			10,903,000
College of Health & Human Sciences   18,993,258   44,256   (368,339)   (705,232)   44,316   18,008,255     College of Humanities & the Arts   27,436,653   108,672   50,624   (469,987)   (372,008)   63,326   26,817,280     College of Professional & Global Education   3,800,834   (1,860,985)   20,688   2,398,996     College of Science   26,432,168   137,124   (509,669)   222,373   42,433   26,324,429     College of Sciences   22,337,212   134,568   18,488   540,541   (346,890)   161,438   60,653   22,906,010     Colleges Total   147,833,168   (1,860,985)   781,680   (70,183)   18,488   591,165   (2,585,068)   (25,530)   340,463   145,023,198     Colleges Total   147,833,168   (1,860,985)   54,360   166,848   (120,777)   2,190,557     Acad Innovation & Institutional Effectiveness   229,141   1,860,985   54,360   166,848   (120,777)   2,190,557     Academic Senate   106,286   1,741,426   1,61,859   1,61,859   1,679,567     Graduate Studies   1,218,291   1					( -,,						20,892,533
College of Humanities & the Arts   27,436,653   108,672   50,624   (469,987)   (372,008)   63,326   26,817,280     College of Professional & Global Education   3,800,834   (1,860,985)   20,688   33,124   346,840   2,398,996     College of Science   26,432,168   137,124   50,624   (469,987)   468,480   2,398,996     College of Science   26,432,168   137,124   50,624   (30,021)   468,480   26,322,429     College of Sciences   22,337,212   134,568   18,488   540,541   (346,890)   161,438   60,653   22,906,010     Colleges Total   147,833,168   (1,860,985)   781,680   (70,183)   18,488   591,165   (2,585,068)   (25,530)   340,463   145,023,198     Colleges Total   147,833,168   (1,860,985)   54,360   18,488   591,165   (2,585,068)   (25,530)   340,463   145,023,198     Colleges Total   147,833,168   (1,860,985)   54,360   166,848   (120,777)   2,190,557     Academic Senate   106,286   17,442   17,442   161,859   1,679,567		18,993,258								44,316	18,008,259
College of Professional & Global Education   3,800,834   (1,860,985)   20,688   (30,021)   468,480   2,398,994     College of Science   26,432,168   137,124   (509,669)   222,373   42,433   26,324,429     College of Sciences   22,337,212   134,568   18,488   540,541   (346,890)   161,438   60,653   22,906,010     Colleges Total   147,833,168   (1,860,985)   781,680   (70,183)   18,488   591,165   (2,585,068)   (25,530)   340,463   145,023,198     Acad Innovation & Institutional Effectiveness   229,141   1,860,985   54,360   166,848   (120,777)   2,190,557     Academic Senate   106,286   106,286   1,741,426   14,414   101,877     Faculty Success   1,741,426   17,442   42,500   (138,264)   8,388   1,48,857		27,436,653		108,672			50,624	. ,		63,326	26,817,280
College of Social Sciences   22,337,212   134,568   18,488   540,541   (346,890)   161,438   60,653   22,906,010     College of Social Sciences   22,337,212   134,568   (70,183)   18,488   540,541   (346,890)   161,438   60,653   22,906,010     Colleges Total   147,833,168   (1,860,985)   781,680   (70,183)   18,488   591,165   (2,585,068)   (25,530)   340,463   145,023,198     Acad Innovation & Institutional Effectiveness   229,141   1,860,985   543,600   166,848   (120,777)   College Total   21,90,557     Academic Senate   106,286   106,286   14,414   101,877   14,426   101,877     Faculty Success   1,741,426   17,442   17,442   42,500   (138,264)   8,388   1,148,357		3,800,834	(1,860,985)								2,398,996
Colleges Total   147,833,168   (1,860,985)   781,680   (70,183)   18,488   591,165   (2,585,068)   (25,530)   340,463   145,023,198     Acad Innovation & Institutional Effectiveness   229,141   1,860,985   54,360   166,848   (120,777)   2,190,557     Academic Senate   106,286   (4,414)   101,877     Faculty Success   1,741,426   (61,859)   1,679,567     Graduate Studies   1,218,291   17,442   42,500   (138,264)   8,388   1,148,357	ence	26,432,168		137,124				(509,669)	222,373	42,433	26,324,429
Acad Innovation & Institutional Effectiveness   229,141   1,860,985   54,360   166,848   (120,777)   2,190,557     Academic Senate   106,286   (4,414)   101,877     Faculty Success   1,741,426   (61,859)   1,679,567     Graduate Studies   1,218,291   17,442   42,500   (138,264)   8,388   1,148,357	cial Sciences	22,337,212		134,568		18,488	540,541	(346,890)	161,438	60,653	22,906,010
Academic Senate     106,286     (4,414)     101,872       Faculty Success     1,741,426     (61,859)     1,679,567       Graduate Studies     1,218,291     17,442     42,500     (138,264)     8,388     1,148,357	. 1	147,833,168	(1,860,985)	781,680	(70,183)	18,488	591,165	(2,585,068)	(25,530)	340,463	145,023,198
Faculty Success 1,741,426 (61,859) 1,679,567   Graduate Studies 1,218,291 17,442 42,500 (138,264) 8,388 1,148,357	on & Institutional Effectiveness	229,141	1,860,985	54,360			166,848	(120,777)			2,190,557
Graduate Studies 1,218,291 17,442 42,500 (138,264) 8,388 1,148,357	ate	106,286						(4,414)			101,872
	SS	1,741,426						(61,859)			1,679,567
	lies	1,218,291		17,442			42,500	(138,264)		8,388	1,148,357
Inst Research & Strategic Analytics     1,036,937     (40,578)     66,993     (17,355)     10,688     1,056,689	& Strategic Analytics	1,036,937				(40,578)	66,993	(17,355)		10,688	1,056,685
Offices of the Provost 1,476,138 (40,282) (31,988) 5,000 1,408,868	Provost	1,476,138					(40,282)	(31,988)		5,000	1,408,868
Undergraduate Advising & Success 2,953,867 37,254 (679,766) 70,703 2,382,058	e Advising & Success	2,953,867		37,254				(679,766)		70,703	2,382,058
Undergraduate Education 1,828,878 118,326 (50,848) 6,739 1,903,099	e Education	1,828,878					118,326	(50,848)		6,739	1,903,095
University Library 6,158,798 (114,534) 39,905 131,262 6,215,432	ary	6,158,798						(114,534)	39,905	131,262	6,215,431
Academic Support Units Total     16,749,762     1,860,985     109,056     -     (40,578)     354,385     (1,219,805)     39,905     232,780     18,086,490	port Units Total	16,749,762	1,860,985	109,056	-	(40,578)	354,385	(1,219,805)	39,905	232,780	18,086,490
Division-Wide [1] 10,182,578 139,860 (46,272) 22,090 (945,550) (1,295,817) 184,525 8,241,414	: [1]	10,182,578		139,860	(46,272)	22,090	(945,550)	(1,295,817)	184,525		8,241,414
Work Study     560,046     154,240     (573,243)     141,043		560,046			154,240					(573,243)	141,043
Division Total \$ 175,325,554 \$ - \$ 1,030,596 \$ 37,785 \$ - \$ - \$ (5,100,690) \$ 198,900 \$ - \$ 171,492,145	\$ 1	175,325,554	\$-	\$ 1,030,596	\$ 37,785	\$-	\$-	\$ (5,100,690)	\$ 198,900	\$-	\$ 171,492,145
Itemized Summary     (6,210,592)								(6.210.502)			(6.210.502)
								(6,210,592)	100 000		(6,210,592)
				279 490					198,900		378,480
											752,400
				752,400	(70, 192)						(70,183)
	.11										154,240
	0% Matching										(46,272)
		_	Ś -	\$ 1.130.880		\$ -	Ś -	\$ (6.210.592)	\$ 198,900	Ś -	

[1] Earmarked for faculty assigned time, University RSCA, and division-wide programs and activities. Refer to Section 6 for the division-wide budget plan.

#### Table 1-2

#### 2023-24 CSU Operating Fund One-Time Budget Summary

	Prior Year Balance Roll Forward	Prior Year IFT	Prior Year Encumbrance Roll Forward	Enrollment Funding	GI 2025	Sabbatical	Student Assistant (Fall)	Ur	niversity RSCA	Wo	ork Study	2023-24 One-Time Allocations
College of Business			\$ 15,878	\$ 154,000		\$ 164,112	\$ 88,04	C		\$	20,000	\$ 442,030
College of Education	(352,477)	443,565	10,491	210,000		54,704	42,19	9	194,883		5,853	609,218
College of Engineering			31,745			54,704	428,12	3	348,738		7,317	870,632
College of Health & Human Sciences			365,305			164,112	60,22	4	314,548			904,189
College of Humanities & the Arts	(21,290)	1,000	170,959	210,000		273,520	129,40	3	389,082		18,010	1,170,689
College of Professional & Global Education				196,000		13,676	5,61	6	6,838			222,130
College of Science	99,800	182,524	1,648,732	182,000	18,420	82,056	366,86	5	519,688		14,054	3,114,139
College of Social Sciences	702,529	7,650	41,409	112,000		246,168	81,61	C	499,174		12,682	1,703,222
Colleges Total	428,562	634,739	2,284,519	1,064,000	18,420	1,053,052	1,202,09	D	2,272,951		77,916	9,036,249
Acad Innovation & Institutional Effectiveness			22,964								5,853	28,817
Academic Senate			128									128
Faculty Success		4,095	103,268		327,200						4,249	438,812
Graduate Studies	812		7,575								8,000	16,387
Inst Research & Strategic Analytics												-
Offices of the Provost			60								3,714	3,774
Undergraduate Advising & Success												-
Undergraduate Education		48,508	(7,653)		67,380						5,311	113,546
University Library			23,143						129,922		36,000	189,065
Academic Support Units Total	812	52,603	149,484	-	394,580	-		-	129,922		63,127	790,528
Division-Wide	373,767	1,857	4,748	(1,064,000)	49,500	(1,053,052)	(2,09	D)	(1,069,540)			(2,758,810)
Work Study											(141,043)	(141,043)
Division Total	\$ 803,141 9	689,199	\$ 2,438,751	\$ - \$	462,500	\$ -	\$ 1,200,00	) \$	1,333,333	\$	-	\$ 6,926,924



# Professional and Continuing Education Fund

## Professional and Continuing Education Fund (PaCE)

PaCE resources are generated through self-support programs, including Summer and Winter Intersessions, Special Session, SJSU Online, Open University, and other non-credit programs. Revenues are distributed to each division that provides services to these programs and governed by the PaCE Revenue Distribution Model. For Open University instruction, \$2,800 per annualized FTES is allocated to the colleges in CSU Operating Fund, while other divisions receive their share as prescribed in the distribution model.

	Self-Support Programs	SJSU Online	Intersession	Open University
Academic Affairs	-			
Programs	64.85%	38.00%	40.00%	
Academic Support & Services	20.15%	47.00%	45.00%	
Business Services	11.00%	11.0%	11.0%	11.0%
Student Affairs	3.50%	3.5%	3.5%	3.5%
State Charges / Contingency	0.50%	0.5%	0.5%	85.5%
Total Revenue Distribution %	100.00%	100.0%	100.0%	100.0%

### PaCE Revenue Distribution Model

In fall 2022, 40 self-support special session degree and certificate programs underwent a financial review. The fee for these programs was increased to sustain the quality of education, increase access to highly qualified faculty and cutting-edge research and technology. The self-Support program revenue projections and distributions are summarized in the table below:

#### 2023-24 Projected PaCE Revenues and their Distribution

	Special Session	Summer Intersession	Winter Intersession	Open University	Study Abroad	Non-Credit Programs	Early Start	SJSU Online	Total
Projected Revenues [1]	\$ 32,205,120	\$9,149,815	\$1,943,526	\$1,741,826	\$1,086,250	\$ 220,000	\$ 152,800	\$5,808,720	\$ 52,308,057
Administration & Finance	3,542,563	1,006,480	213,788	191,601				638,959	5,593,391
Student Affairs	1,127,179	320,244	68,023	60,964				203,305	1,779,715
State Charges / Contingency	161,026	45,749	9,718	1,489,261				29,044	1,734,798
CPGE Central Services	6,118,973	1,738,465	369,270	-	1,086,250				9,312,958
Academic Support Services	370,359	1,901,940	342,374	-					2,614,673
Total Overhead	\$ 11,320,100	\$5,012,878	\$1,003,173	\$1,741,826	\$1,086,250	\$-	\$-	\$ 871,308	\$ 21,035,535
Colleges / Academic Programs	\$ 20,885,020	\$4,136,937	\$ 940,353	\$-	\$-	\$ 220,000	\$ 152,800	\$4,937,412	\$ 31,272,522

[1] Based on 2023-24 Business Plan

#### Library Services

The University Library provides support to all SJSU matriculated students, as well as Special Session and Open University students. The library receives an annual allocation of 3.43% of the colleges' share of Special Session revenue and 5.34% of the colleges' Open University allocations. All tables in this section exclude these allocations.

## SJSU Online

SJSU Online is an academic initiative led by the Office of Academic Innovation and Institutional Effectiveness (AIIE). The mission of SJSU Online is to expand higher education access and degree attainment for the adult learner community with particular emphasis on Californians with some college experience but no degree and to reconnect with students who left SJSU and have been unable to finish their degree. The special session degree completion programs offered through SJSU Online will meet these potential graduates where they are, offering a 100% online pathway for degree attainment that is designed for the working learner needing a flexible, part time degree option. SJSU Online programs offer courses across five academic terms per year - four 8-week terms in fall and spring and one 8-week term in summer. They will also offer three application/admission cycles each year culminating with newly admitted students in August, January, and May.

Working collaboratively with academic departments across all colleges, three inaugural undergraduate degree completion programs launched in spring 2023. These programs are:

- BA, Anthropology
- BA, Economics
- BA, Interdisciplinary Studies, Educational and Community Leadership Concentration

Program Pipeline for the next three-year planning cycle includes:

- AY 2023-24
  - o BS, Business Administration, General Business Concentration
  - o BS, Information Science and Data Analytic
  - o BS, Public Health
  - o BS, Public Relations
- AY 2024-25
  - o BA, Interdisciplinary Studies, College of Humanities & Arts
  - o BA, Humanities, Liberal Arts Concentration
  - o BA, Psychology
- AY 2025-26
  - o BA, Communication Studies
  - o BS, Interdisciplinary Studies, Human Services Concentration

AllE continues to build the organization framework for SJSU Online by building capacity in units across campus to support the SJSU Online students and programs. The goal is to reduce duplicative services and leverage existing processes and expertise to manage cost.

The division has secured funding support to cover the initial costs for the launch of SJSU Online. We project to increase PaCE revenues each year through an annual increase in special session degree completion programs and their associated enrollments. Our revenue distribution model shows our commitment and investment to this initiative with the goal in mind of helping the students achieve their graduation goal.

### Program Investment ~38.0%

### Direct Program Costs

- Instructional Costs
- Program Administrative Support
- Student Assistants
- Operating Expenses

#### Academic Innovation & Online Initiatives ~47.0%

### Student Success & Services

- Admissions
- •Recruitment / Enrollment Counselors
- Student Success (Advising, Writing)
- Student Wellness
- Scholarships

### Program Support

- Instructional Designers
- •Curriculum Design / Program Development
- Administrative Support
- •Subvention of Program Startup

Marketing & Communication

- Communication / Media
- Recruitment

2023-24 Projected Revenues and Distributions

Projected Revenue [1]	\$	5,808,720
Administration & Finance Student Affairs State Charges / Contingency		638,959 203,305 29,044
Total Overhead	\$	871,308
Personnel (Direct/Indirect) Benefits Operating Expenses Student Success & Dev Support Total Programs/AIIE	Ś	4,648,179 1,599,080 604,483 185,547 7,037,289
Institutional Support [2]		2,013,572

[1] Based on 2023-24 Business Plan

[2] Institutional Investment support

#### Table 2-1

#### 2023 PaCE Budget Summary

	Projected Program Revenue	ision Base Support	Division One-Time Support [4]	Ρ	rior Year Roll Forward	0	SJSU Online	Prio	SU Online r Year Roll Forward	2023-24 Total
College of Business	\$ 2,360,418		\$ 93,568	\$	184,385	\$	315,264			\$ 2,953,635
College of Education	94,774		92,220		(45,043)		450,205			592,156
College of Engineering	2,300,420		85,486		429,837					2,815,743
College of Health & Human Sciences	3,395,816				1,257,384		168,975			4,822,175
College of Humanities & the Arts	1,295,159				24,871		203,028			1,523,058
College of Professional & Global Education [1]	12,492,331				2,616,129		635,373			15,743,833
College of Science	1,760,210		248,213		390,581					2,399,004
College of Social Sciences	2,239,081				546,758		602,736			3,388,575
Colleges Total	25,938,209	-	519,487		5,404,902		2,375,581		-	34,238,179
Acad Innovation & Institutional Effectiveness [1]	8,469,859	11,825	36,812		3,300,107		1,779,292		16,636	13,614,531
Academic Senate		11,101								11,101
Faculty Success		167,926					387,348			555,274
Graduate Studies		1,181,651								1,181,651
Inst Research & Strategic Analytics		150,495								150,495
Offices of the Provost		304,985								304,985
Undergraduate Advising & Success		719,242								719,242
Undergraduate Education	152,800	228,310	6,519		274,706		91,800			754,135
University Library		1,080,914			97,394					1,178,308
Academic Support Units Total	8,622,659	3,856,449	43,331		3,672,207		2,258,440		16,636	18,469,722
University Personnel		91,612								91,612
Enrollment Management [2]							182,694			182,694
Information Technology			343,896							343,896
Strategic Communications & Marketing							534,516		150,000	684,516
Other Units	 -	 91,612	 343,896		-		717,210		150,000	 1,302,718
Division-Wide [3]	2,615,624	(3,948,061)	(906,714)		6,966,861		1,868,753		23,573	6,620,036
Division Total	\$ 37,176,492	\$ -	\$ -	\$	16,043,970	\$	7,219,984	\$	190,209	\$ 60,630,655

[1] The service units under the College of Professional and Global Education were transitioned to Academic Innovation and Institutional Effectivess effective October 1, 2023.

[2] Enrollment Management was transitioned from the Division of Student Affairs to the Division of Academic Affairs effective fall 2023.

[3] Earmarked for strategic investments and other mandatory costs including \$3.6M for Centralized Benefits, \$2M for SJSU Online Start-Up costs, \$0.4M University RSCA, \$0.2M for CO Centrally Paid Costs and SB84 Loan, and \$0.1M for Off-Campus Lease.

[4] College support amounts include salaries and benefits.



## Student Success, Excellence, and Technology Fee

## Student Success, Excellence and Technology Fee (SSETF)

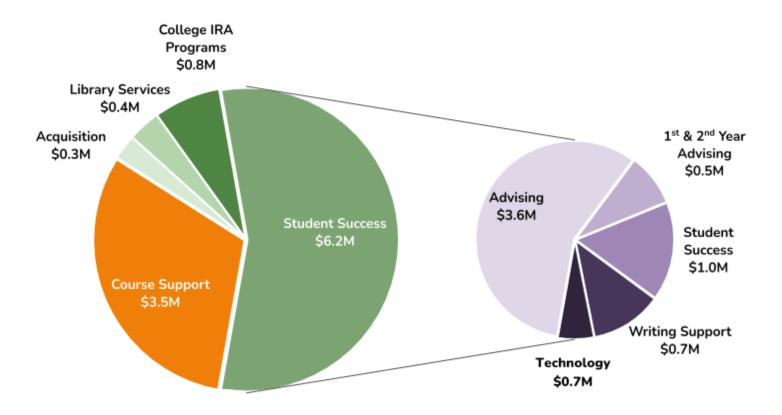
SSETF is a mandatory student fee that subsumed and replaced all existing Category III miscellaneous course fees, except those associated with field trips, and the Instructionally Related Activities (IRA) fee as of Fall 2012. SSETF is also intended to facilitate student and student athlete graduation and retention rates and strengthen student learning through improved use of technology.

The university unbundled SSETF in Fall 2014 into three components: the IRA fee, student success fee, and course support fee. The purpose is to enhance transparency and ensure that the revenues collected are used in ways that were detailed in the fee proposals. Three funds were created to identify and better manage allocations:

- 70018 SSETF IRA
- 70019 SSETF Student Success
- 70020 SSETF Course Support

For 2023-24, the division's total SSETF base budget is \$8.5 million, an increase of 1% over last year. A one-time allocation of \$1 million is provided to expand the first two years of academic advising support to overcome retention challenges and continue the 24/5 Late Night Study Hours and Tutoring services in the University Library.

With the support of the Campus Fee Advisory Committee (CFAC) and the CFO, Academic Affairs is now authorized to manage the SSETF Course Support fund, including managing the expenditure budget, which includes a central pool for employee benefits and contractual compensation increases for the authorized Course Support positions, and fund balance. As a result, the unused funds accumulated over the last couple of years are returned to the Division for reinvestment in our academic mission.



## SSETF - IRA

SSETF-IRA funds support activities that fall under the definition of and statutes related to Instructionally Related Activities (IRA) in Title 5 and <u>California Education Code §89230</u>, including Athletics.

The table below shows the changes in the SSETF-IRA base and one-time allocations made to each college and academic support unit.

	2022-23 Base Budget	University Adjustment	2023-24 Base Budget	Prior Year Roll Forward	2023-24 Total Budget
College of Humanities & the Arts	\$ 692,765		\$ 692,765	\$ 14,820	\$ 707,585
College of Social Sciences	74,986		74,986		74,986
Colleges Total	767,751	-	767,751	14,820	782,571
Undergraduate Education	27,650		27,650		27,650
University Library	689,200	(5,407)	683,793	2,723	686,516
Academic Support Units Total	716,850	(5,407)	711,443	2,723	714,166
Division-Wide	176		176		176
			\$		
Division Total	\$ 1,484,777	\$ (5,407)	1,479,370	\$ 17,542	\$ 1,496,912

## SSETF – Student Success

SSETF-Student Success supports four of the six SSETF priorities, including:

- Student Success Services and Graduation Pathways
- Academic Technology
- 21<sup>st</sup> Century Teaching Spaces
- Retention and Graduation

The table below shows the changes in the SSETF-Student Success base and one-time allocations made to each college and academic support unit.

		Compensation Increases &				2023-24
	2022-23	Other	2023-24	One-Time	<b>Prior Year</b>	Total
	Base Budget	Adjustments	Base Budget	Support	Roll Forward	Budget
College of Business	\$ 51,916		\$ 51,916	\$ 54,384		\$ 106,300
College of Engineering	73,273		73,273	57,600		130,873
College of Humanities & the Arts	651,994		651,994	80,726		732,720
College of Science	70,200		70,200			70,200
Colleges Total	847,383	-	847,383	192,710	-	1,040,093
Faculty Success	368,000		368,000		64,669	432,669
Graduate Studies	191,482		191,482			191,482
Undergraduate Advising &						
Success	3,101,238	459,948	3,561,186			3,561,186
Undergraduate Education	12,000		12,000			12,000
University Library			-	464,236		464,236
Academic Support Units Total	3,672,720	459,948	4,132,668	464,236	64,669	4,661,573
Division-Wide	528,619	(359,664)	168,955	399,334		568,289
Division Total	\$ 5,048,722	\$ 100,284	\$ 5,149,006	\$ 1,056,280	\$ 64,669	\$ 6,269,955

## SSETF – Course Support

SSETF-Course Support funds enhance support for instructional materials, services or use of facilities used in concert with the basic complement of supplies needed for state-supported instructions.

In addition to the current Course Support base budget, colleges are allocated additional one-time funds for projects and initiatives that are best aligned with the guidelines that govern the use of course support funds.

	2023-24	One-Time	Prior Year	2023-24
	Base Budget	Support	Roll Forward	Total Budget
College of Business	\$ 425,275	\$ 97,200	\$ 45,716	\$ 568,191
College of Education	2,745	41,144		43,889
College of Engineering	272,910	100,394	46,492	419,796
College of Health & Human Sciences	138,198	86,585	591	225,374
College of Humanities & the Arts	522,516	91,810	15,475	629,801
College of Professional & Global Education	50,000			50,000
College of Science	377,510	129,219	13,098	519,827
College of Social Sciences	9,884	123,943		133,827
Colleges Total	1,799,038	670,295	121,371	2,590,704
Faculty Success	71,904			71,904
Academic Support Units Total	71,904			71,904
Division-Wide [1]	(1,791)	(670,295)	1,608,296	936,210
Division Total	\$ 1,869,151	\$-	\$ 1,729,667	\$ 3,598,818

[1] Earmarked for mandatory costs such as employee benefits and potential compensation increases.



Faculty Start-Up

## Faculty Start-Up

Faculty startup funds are provided to support new faculty in their research-related activities and the acquisition of new equipment and other materials necessary to begin their tenure at San Jose State University.


Beginning 2019, as a part of the SJSU Transformation 2030 Strategic Plan, investments in faculty start-up have been shifted from the colleges to the division.

Institutional Investment

Fiscal Year	Investment
2019-20	\$ 1,800,000
2020-21	\$ 2,000,000
2021-22	\$ 2,950,000
2022-23	\$ 1,900,000
2023-23	-
Total to Date	\$ 8,650,000

### Start-up Budget Allocations with History

College/Unit	2019-20	2020-21	2021-22	2022-23	2023-24
Business	\$ 77,600	\$ 50,400	\$ 28,800	\$ 14,400	\$ 50,400
Education	45,000	108,000	72,000	100,000	36,000
Engineering	477,000	452,500	547,000	296,000	659,000
Health & Human Sciences	220,000	321,020	337,300	260,000	66,000
Humanities & the Arts	66,900	68,500	109,000	106,000	94,000
Professional & Global Ed		34,000	42,000	90,000	19,000
Science	550,000	834,000	445,000	430,000	760,200
Social Sciences	382,000	257,000	190,000	190,500	94,000
Faculty Success		30,000			
University Library	10,000	10,000	60,000	30,000	10,000
Totals	\$ 1,828,500	\$ 2,165,420	\$ 1,831,100	\$ 1,516,900	\$ 1,788,600



## Work Study Allocations

## Work Study

The Federal Work Study Program allows students to work on campus as part of their financial aid package. Funding is derived as follows: 70% from Federal Work Study and 30% matching funds from the division. For 2023-24, the division's total Work Study budget increased by \$154K.

					2023-24		2023-24	:	2023-24
College / Unit	1	2021-22	1	2022-23	Base	0	ne-Time		Total
College of Business	\$	30,189	\$	30,189	\$ 30,189	\$	20,000	\$	50,189
College of Education		51,887		51,887	51,887		5,853		57,740
College of Engineering		47,659		47,659	47,659		7,317		54,976
College of Health & Human Sciences		44,316		44,316	44,316				44,316
College of Humanities & the Arts		63,326		63,326	63,326		18,010		81,336
College of Professional & Global Education		0		0			5,853		5,853
College of Science		42,433		42,433	42,433		14,054		56,487
College of Social Sciences		60,543		60,653	 60,653		12,682		73,335
Colleges Total		340,353		340,463	340,463		83,769		424,232
Faculty Success							4,249		4,249
Graduate Studies		8,388		8,388	8,388		8,000		16,388
Institutional Research & Strategic Analytics		15,688		10,688	10,688				10,688
Office of the Provost		0		5,000	5,000		3,714		8,714
Undergraduate Advising & Success		0		70,703	70,703				70,703
Undergraduate Education		6,739		6,739	6,739		5,311		12,050
University Library		113,262		113,262	 131,262		36,000		167,262
Academic Support Units Total		144,077		214,780	232,780		57,274		290,054
AAD Reserve		1,284		4,803	141,043		(141,043)		0
Division Total	\$	485,714	\$	560,046	\$ 714,286	\$	-	\$	714,286

### Work Study Base Budget Allocations with History



## **Division Commitments**

	Salary	OE&E		CSU Op und	PaCE	SSETF
Souces of Funds						
Base and One-Time Funding	\$ 3,482,283	\$ 1,619,950	\$5	5,102,233		\$ 1,626,046
Fee Revenues				-		
Prior Year Roll Forward	373,767	6,605		380,372	6,620,036	
Total Sources	3,856,050	1,626,555	5	,482,605	6,620,036	1,626,046
Planned Uses of Funds						
Division Programs						
Campus Reading Program	16,000	40,000		56,000		
Graduate Initiative 2025		49,500		49,500		
Library Development	60,000			60,000		
Furniture, Fixture, and Equipment		20,000		20,000		
PaCE Centrally Paid Cost/SB 84 Loan					215,000	
PaCE Central Benefits					3,568,127	
Provost's Priorities		70,000		70,000		
Public Voices Fellowship		84,500		84,500		
Recruitment		40,000		40,000		
Space Management	27,500			27,500		
Staff Professional Development		70,000		70,000	79,000	
Sustainability	13,676			13,676		
Undergrad Advising Restructure	100,000			100,000		
	217,176	374,000		591,176	3,862,127	-
Faculty Support						
Academic Senate	193,202			193,202		
CFA Chapter Representatives	41,028			41,028		
Leadership Refresh	136,760			136,760		
Pubic Voices Fellowship		84,500		84,500		
University RSCA - Spring	2,363,213		2	2,363,213	400,000	
	2,734,203	84,500	2	2,818,703	400,000	-
Program Support						
Accreditation Director	13,676			13,676		
Assessment Chair & Co-Chair	34,190			34,190		
Assessment Facilitators	95,732			95,732		
Assessment Software		60,000		60,000		
CCLL Faculty Director	34,190			34,190		
Faculty Athletic Representative	16,757			16,757		
GEAC Director	6,838			6,838		
General Education Director	27,352			27,352		
HonorsX Instruction	21,000			21,000	41,517	
Interagency Fund Transfer		6,605		6,605		
Interdisc Studies Faculty Director	20,836			20,836	37,885	
Interdisc Studies Faculty Mentors	24,000			24,000		
Jewish Studies	27,352			27,352		
Liberal Studies Teacher Prep	34,190			34,190		
NAGPRA AB275	82,056			82,056		
Program Planning	27,352			27,352		

	Salary	OE&E	Total CSU Op Fund	PaCE	SSETF
SJSU Online Institutional Support (YR2)	Satary	OLAL		2,013,572	SSET
SJSU Online Student & Program Support				269,673	
<b>o</b> 11	126 760		120 700	209,075	
Single Subject Coordination	136,760		136,760		
UNVS/Statway	82,056		82,056		
VET Connect	6,838		6,838		
	691,175	66,605	757,780	2,362,647	-
Student Support					
Academic Advisors (9)					568,289
Braven		200,000	200,000		
Course Support			-		1,057,581
MLML Scholarships		200,000	200,000		
	-	400,000	400,000	-	1,625,870
Technology					
Canvas		450,000	450,000		
CoursEval		50,000	50,000		
Curriculog/Acalog		51,000	51,000		
Enrollment Management & Analytics		70,000	70,000		
Internet2 Network Participation		50,000	50,000		
Respondus		50,000	50,000		
Studio Cloud Subscription		44,947	44,947		
	-	765,947	765,947	-	-
Total Commitments	3,642,554	1,691,052	5,333,606	6,624,774	1,625,870
Net Sources	213,496	(64,497)	148,999	(4,738)	176



## Appendix

## Abbreviations

## Unit Names

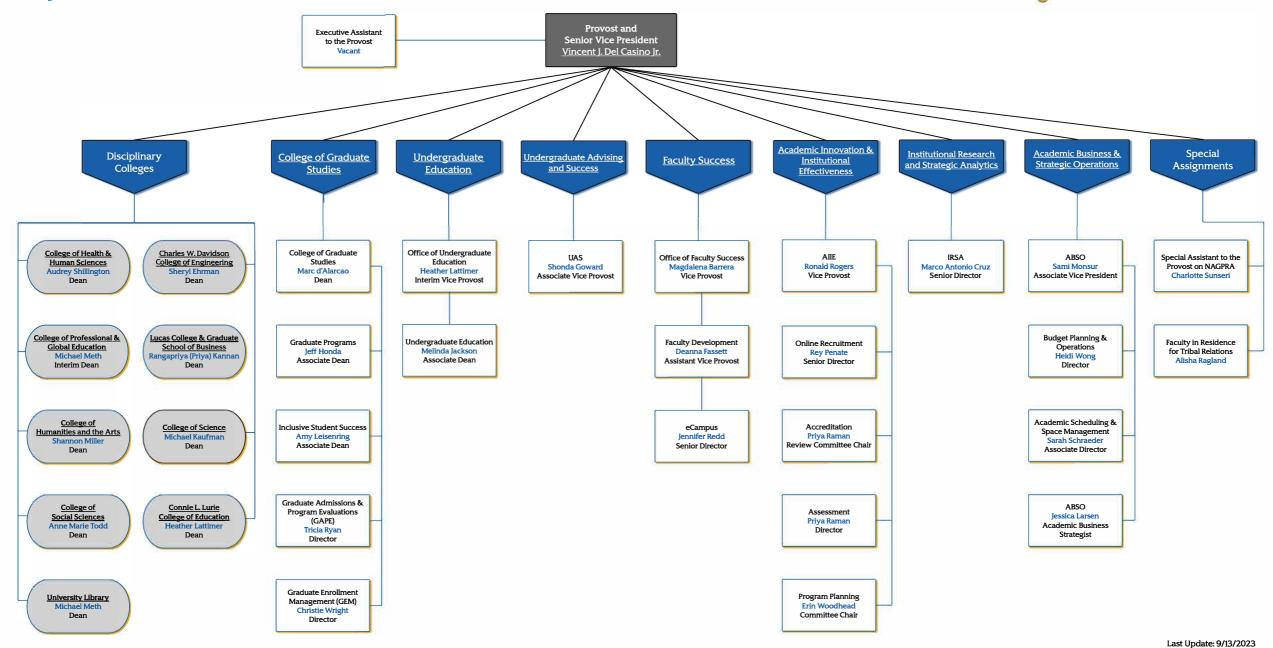
AAD	Academic Affairs Division
ABSO	Academic Business and Strategic Operations
AIIE	Academic Innovation and Institutional Effectiveness
AS	Academic Senate
BUS	Lucas College and Graduate School of Business
EDUC	Connie L. Lurie College of Education
EM	Enrollment Management
ENGR	Charles W. Davidson College of Engineering
FS	Faculty Success
HA	College of Humanities and the Arts
HHS	College of Health and Human Sciences
IRSA	Institutional Research and Strategic Analytics
LIBR	University Library
PGE	College of Professional and Global Education
PRVST	Office of the Provost
SCI	College of Science
SSCI	College of Social Sciences
UAS	Undergraduate Advising and Success
UE	Undergraduate Education

## **General Terms**

AY	Academic Year (fall and spring)
BAC	Budget Advisory Council
CCLL	Center for Community Learning and Leadership
CFA	California Faculty Association
CSU	California State University
DW	Division-Wide
FTES	Full-Time Equivalent Students
FY	Fiscal Year (July to June)
GEAC	General Education Advisory Committee
GI 2025	Graduation Initiative 2025
IRA	Instructionally-Related Activities
NAGPRA	Native American Graves Protectionand Repatriation Act
OE&E	Operating Expenses & Equipment
Op Fund	CSU Operating Fund
PaCE	Professional and Continuing Education
RSCA	Research, Scholarship, and Creative Activity
SFR	Student to Faculty Ratio
SSETF	Student Success, Excellence and Technology Fee
UNVS	Univesity Studies
WASC	Western Association of Schools and College

# SJSU SAN JOSÉ STATE UNIVERSITY

## ACADEMIC AFFAIRS DIVISION Organizational Chart



151 Opuale: 9/15/202